

THROTTLE CHECK VALVE

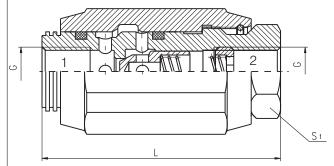
DROK-...

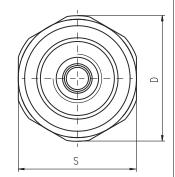
List: DROK -1-June 2012

DESCRIPTION

- ✓ Adjustable throttles with check valves for pipe mounting-DROK-...
- ✓ The throttle check valves limit flow by adjustable throttling spool at one direction, and allow free return passing on the other.

DIMENSIONS





TYPE	L	S	S1	D	G
	mm.				9
DROK-1/4"	65	32	22	34	1/4"
DROK-3/8"	65	36	24	38	3/8"
DROK-1/2"	82	42	29	44	1/2"
DROK-3/4"	100	52	36	55	3/4"
DROK-1"	126	65	45	70	1"

SYMBOL

ORDERING CODE



check valve

Mounting threads:

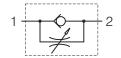
G1/4-1/4"

G3/8-3/8"

G1/2-1/2"

G3/4-3/4"

G1-1"



TECHNICAL DATA

Max. Pressure		320 bar		
Rated flow ($\Delta p=2.5$ bar.) -1/4		12 l/min		
-	3/8	20 l/min		
-	1/2	45 l/min		
-	3/4	80 l/min		
	-1	160 l/min		
Morting liquid by draylic ails with above staristics.				

Working liquid-hydraulic oils with characteristics:

-viscosity

-degree of filtration

-temperature

10...400 cSt 0,025 mm

-20...+80°C

We reserve the right to change specifications without notice.

www.caproni.bg

DROK-1-June 2012